



#### SWISS KRONO TEX GmbH & Co. KG

Wittstocker Chaussee 1  $\cdot$  D-16909 Heiligengrabe Tel. +49 33962-69 150  $\cdot$  Fax +49 33962-69 288

Production and product control follow the standards of DIN EN 13329. Technical data is subject to change without notice. The illustrations may differ from the actual products.

Photos: Shutterstock, Fotolia, Vogelsänger

EN 002-0218-DW-WEI


Our new and exciting **rooms** collection consists of numerous exclusive decors offering the whole spectrum of professional laminate flooring from the old 3 strip favourite to the highly refined rustic oak.

Environmental protection	4
Product range	6
penthouse	8
loft	14
suite	24
studio	36
Structures & Panel construction	48
Installation	50
Underlayments	52
Skirtings & Accessories	54
Floor heating & Cleaning	56



## environmental protection from the very start

We provide you with complete transparency in order to compare us fairly with other manufacturers. Through the Environmental Product Declaration (EPD) we are disclosing fully and voluntarily the ecological tally of our wooden products. The EPD is allocated by the 'Institut Bauen und Umwelt' (institute for building and the environment) and is recognised worldwide as an ecolabel according to ISO standard 14025. The focus of our environmental management is on ecological efficiency. Each product leaving our factory has to be not only excellent value for money but also has to be ecologically sound during the whole of its life cycle. This ranges from using certified raw materials coming from



sustainable forestry, to our strictly controlled production processes, and the long product life all the way to its environmentally friendly disposal. In order to achieve solid improvements in all our operations, we provide continuous information and seminars to strengthen the ecological awareness of all our employees.



#### www.blauer-engel.de/uz176

- · low emissions and pollutants
- wood from sustainable forestry
- · no adverse impact on health in the living







Depth: 10 mm

# WIDE PLANKS EXTRA DURABLE CLASSIC PLANK APPEARANCE (V-GROOVE) NATURALLY SOUND ABSORBING

**BOARD**  $1380 \times 244 \times 10 \text{ mm}$  **BOX**  $6 \text{ boards} = 2.02 \text{ m}^2$ **PALLET**  $42 \text{ boxes} = 84.84 \text{ m}^2$ 

30 years in domestic settings 5 years in commercial settings subject to manufacturer's conditions

**GUARANTEE** 





33 / AC 5



Depth: 10 mm

## EXTRA DURABLE CLASSIC PLANK APPEARANCE (V-GROOVE) NATURALLY SOUND ABSORBING

**BOARD**  $1380 \times 193 \times 10 \text{ mm}$  **BOX**  $6 \text{ boards} = 1.598 \text{ m}^2$ **PALLET**  $56 \text{ boxes} = 89.49 \text{ m}^2$  **GUARANTEE** 

30 years in domestic settings 5 years in commercial settings

subject to manufacturer's conditions





Depth: 8 mm

### CLASSIC PLANK APPEARANCE (V-GROOVE) REALISTIC WOOD TEXTURE

**BOARD**  $1380 \times 193 \times 8 \text{ mm}$  **BOX**  $8 \text{ boards} = 2.131 \text{ m}^2$ **PALLET**  $56 \text{ boxes} = 119.32 \text{ m}^2$  **BOARD**  $1380 \times 244 \times 8 \text{ mm}$  **BOX**  $8 \text{ boards} = 2.694 \text{ m}^2$ **PALLET**  $42 \text{ boxes} = 113.1482 \text{ m}^2$ 



32 / AC 5

#### **GUARANTEE**

25 years in domestic settings3 years in commercial settings

subject to manufacturer's conditions



Depth: 8 mm

**CLASSIC DECORS** 

**BOARD**  $1380 \times 193 \times 8 \text{ mm}$  **BOX**  $8 \text{ boards} = 2.131 \text{ m}^2$ **PALLET**  $56 \text{ boxes} = 119.32 \text{ m}^2$ 

**GUARANTEE** 

25 years in domestic settings 3 years in commercial settings

subject to manufacturer's conditions





## penthouse

Perfection, elegance, resilience – **penthouse** is ideal both for the floor of a luxurious home or for commercial applications of the highest demands – be it a hotel lobby or a conference room. The 10 mm thickness offers good noise reduction, outstanding durability and ease of installation.



Made in Germany

### penthouse

Hard to distinguish even for a professional: Our NR structure (Naturally Real), for example, achieves its striking likeness to real wood through its precise bonding of grain and textured surface layers.

**BOARD** 1380 × 244 × 10 mm









**NATURE OAK** 

1-Strip  $\cdot$  V-groove  $\cdot$  natural real-wood appearance (NR)

#### penthouse



#### **TITAN OAK**

1-Strip  $\cdot$  V-groove  $\cdot$  natural real-wood appearance (NR)





#### WHITE OAK

1-Strip  $\cdot$  V-groove  $\cdot$  natural real-wood appearance (NR)

#### penthouse





**loft** combines a creative atmosphere and robust aesthetic with a high degree of practicality.

This collection's strengths are displayed to their best not just in business premises, shops and restaurants, but also in the



Made in Germany

modern work-at-home lifestyles of young people.

We guarantee both the high quality of the 10 mm thick panels as well as their durability under all kinds of uses.



As a conscious contrast to often cool surroundings our **loft** range provides warm, natural tones. The universal texture AW (Allover Wood) gives the look and feel of real wood.

**BOARD** 1380 × 193 × 10 mm









**RUSTIC OAK** 1-Strip · V-groove · brushed gloss structure (BW)

loft



**SILVER OAK** 

1-Strip  $\cdot$  V-groove  $\cdot$  natural real-wood appearance (NR)





**DARK OAK** 1-Strip · V-groove · natural real-wood appearance (NR)

loft



**MANRESA WALNUT** 

1-Strip · V-groove · natural real-wood appearance (NR)





**LIGHT OAK**1-Strip · V-groove · matt with a slightly structured texture (NO)

**loft** Decor R 1013



#### **GIANDUJA OAK**

1-Strip  $\cdot$  V-groove  $\cdot$  natural and vivid wood texture (AW)





**FLORENTINA** 

1-Strip  $\cdot$  V-groove  $\cdot$  matt with a slightly structured texture (NO)

loft



### suite

**suite**'s complementary finishes allow large areas to be visually divided, highlighting the differing uses of living and working space. The harmonious range of tones and surfaces work



Made in Germany

together with a room's architecture to create a mixture of places with a coordinated atmosphere which is easy to personalise with furniture or other splashes of colour.



All round V-grooves create a characteristic board impression for the **suite** range. The linear grain structure of this collection's finish, for example in BW (Brushed Wood), give a striking brushed wooden optic.

**BOARD** 1380 × 193 × 8 mm

**BOARD** 1380 × 244 × 8 mm











**BEIGE OAK** 1-Strip  $\cdot$  V-groove  $\cdot$  brushed gloss structure (BW) Board 1380  $\times$  193  $\times$  8 mm





#### **HONEY OAK**

1-Strip  $\cdot$  V-groove  $\cdot$  natural real-wood appearance (NR) Board 1380  $\times$  193  $\times$  8 mm





**LIMED OAK BEIGE** 

1-Strip  $\cdot$  V-groove  $\cdot$  natural real-wood appearance (NR) Board 1380  $\times$  193  $\times$  8 mm





#### **LIMED OAK NATURE**

1-Strip  $\cdot$  V-groove  $\cdot$  natural real-wood appearance (NR) Board 1380  $\times$  193  $\times$  8 mm





**TARRAGONA WALNUT** 

1-Strip  $\cdot$  V-groove  $\cdot$  natural real-wood appearance (NR) Board 1380  $\times$  244  $\times$  8 mm





#### **GESAMI OAK**

1-Strip  $\cdot$  V-groove  $\cdot$  natural and vivid wood texture (AW) Board 1380  $\times$  244  $\times$  8 mm





**GREY OAK** 

1-Strip  $\cdot$  V-groove  $\cdot$  natural and vivid wood texture (AW) Board 1380  $\times$  244  $\times$  8 mm





#### **HELLA OAK DARK**

1-Strip  $\cdot$  V-groove  $\cdot$  with visible marks of use (VL) Board 1380  $\times$  244  $\times$  8 mm







## studio

Studio gracefully lends itself to uses all over: it is equally suited to a functional kitchens as children's rooms; to studies as well as stylish living areas. **studio** meets the demands of almost every space.



Made in Germany



Classicly elegant decors and carefully selected surface finishes make this collection the very best. Those who get the taste for exclusive, professionally-laid laminate, will never want anything else.

**BOARD** 1380 × 193 × 8 mm









**BEECH** 3-Strip · brushed grain structure (MW)

studio



**NATURE ELM** 3-Strip · brushed gloss structure (BW)





**ELM** 3-Strip · brushed gloss structure (BW)

Studio Decor R 0806



**NATURE OAK** 3-Strip · brushed gloss structure (BW)





**ELEGANT OAK** 2-Strip · natural and vivid wood texture (AW)





**ELEGANT OAK WHITE** 

studio Decor R 0827



**ORIGINALLY SPRUCE** 2-Strip · natural and vivid wood texture (AW)





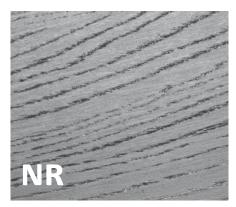
**EDISON OAK NATURE** 

 $\textbf{Multi-strip} \cdot \textbf{natural and vivid wood texture (AW)}$ 






### structures



100% realistic wood appearance, combined with the perfection of laminate



brushed structure with differing gloss levels




natural and vivid wood texture



brushed grain structure



with visible marks of use



matt with a slightly structured texture

### style

1-strip	2-strip	
3-strip	 Multi-strip	

# panel construction

**rooms**-laminates consist of four stable layers which ensure the extraordinary durability and unique quality of floors.

The top surface of the flooring consists of a specially resistant protective overlay film.

The overlay protection film is fused with an attractive resinated decorative film into a practically abrasion-proof, hard-wearing surface.

Extremely dense HDF fiber-board forms the supportive core (HDF, E1).

On the undersurface of the core a dampnessimpeding stabilization film ensures and preserves the high structural stability of **rooms** laminate.

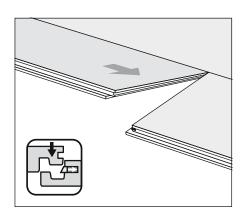


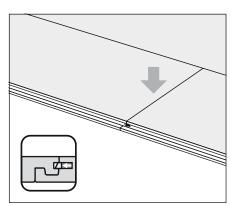






rooms-products can be installed quickly, safely and are durable. Boards are angled in on the long sides, and easily pushed down on the short. Forget hammers, tapping blocks and pulling bars! An inbuilt plastic strip connects individual boards to the next with high precision. With only a few simple actions you will obtain a professional result in a short time.







### video tutorial

In short video tutorials we explain how to deal with doorframes, heating pipes and so on and make sure you know everything important about substrates, wall gaps and expansion joints. And so you'll continue to enjoy your laminate floor for a long time to come, you also learn how to care for and clean it.







# underlayments



**BASIC** foam-based / 25,000 × 1,000 × 2 mm 1 package = 4 rolls = 100 m<sup>2</sup> · 1 pallet = 40 rolls



### **BASIC PLUS**

foam based with PE-flat film / 25,000  $\times$  1,000  $\times$  2 mm 1 package = 4 rolls = 100 m<sup>2</sup>  $\cdot$  1 pallet = 40 rolls



#### **PREMIUM SOUND**

PU-based with film lamination /  $8,500 \times 1,000 \times 1.8 \text{ mm}$ 1 package = 1 roll =  $8.5 \text{ m}^2 \cdot 1$  pallet = 40 rolls



### **SUPERIOR SOUND**

PU-based with film lamination / 5,500  $\times$  1,000  $\times$  **2.8 mm** 1 package = 1 roll = 5.5 m<sup>2</sup> · 1 pallet = 40 rolls

# skirtings & accessories



#### **RF SKIRTING**

MDF, white, chamfered, suitable for painting or varnishing  $18 \times 80 \times 2,400 \text{ mm} / 1 \text{ box} = 8 \text{ pieces} \cdot 1 \text{ pallet} = 35 \text{ boxes}$ 



#### **RP SKIRTING**

MDF, white, sculpted, suitable for painting or varnishing  $18 \times 80 \times 2,400 \text{ mm} / 1 \text{ box} = 8 \text{ pieces} \cdot 1 \text{ pallet} = 35 \text{ boxes}$ 




### **CORNER PIECES** for RP and RF skirtings

white  $/ 22 \times 22 \times 82$  mm 1 box = 2 pieces



#### **R 1 SKIRTING**

MDF, suits all decors and in white (paintable), for use with skirting clips  $19 \times 58 \times 2,400$  mm / 1 box = 10 pieces · 1 pallet = 56 boxes



#### **ACCESSORIES** for R1 skirting

A Outer corner  $\cdot$  1 box = 2 pieces

**B** Inner corner  $\cdot$  1 box = 2 pieces

**C** End piece  $\cdot$  1 box = 1 × left, 1 × right

**D** Connection  $\cdot$  1 box = 2 pieces



**SKIRTING CLIPS** 

for quick and easy installation of R 1 skirtings



**ANTISTATIC CLEANER** 

1,000 ml

### floor heating

**rooms** laminate floors can be readily installed upon underfloor heating, serve well and even help to save on heating costs.

- Be sure to heat mineral underlays before flooring installation to eliminate any excess dampness.
- Have a heating specialist in your area give you a heating report.
- Ensure that during installation, the surface temperature of the floor is at least 15 °C (60 °F).
- For dampness insulation and as a vapor barrier, use a PE film (0.2mm) underlayment.
  - For sound absorption you can use PE foam or a underlay mat.
- At the beginning of each heating period, when you first turn on the underfloor heating, raise the temperature gradually in 5 °C (9 °F) increments per day until you reach the desired temperature. The floor's surface temperature should not exceed 26 °C (80 °F).

## cleaning & care

**rooms** laminate floors are not only hygienic but also very easy to look after.

- Sweep the dry floor with a soft broom or use a vacuum cleaner.
- Marks and dirt can be wiped off with a slightly damp cloth,
   following the grain of the plank.
- For stubborn marks, please use laminate cleaner.
- Please use felt pads under furniture and soft rubber castors on chairs.
- Place door mats in special areas (hall, entrance).
   In industrial buildings, provide footwells.
- Minor damage to the floor can easily be repaired with a repair kit.
- In case of more serious damage, please consult a specialist.





ooms-floor.com

made in german